

GHANA STATISTICAL SERVICE (GSS)

Statistics for Development and Progress

Statistical Bulletin

CONSUMER PRICE INDEX (CPI)

May 2016

New series (2012=100)

P.O. Box GP 1098, Accra www. statsghana.gov.gh

Ghana Statistical Service (GSS)

Statistical Bulletin

CONSUMER PRICE INDEX (CPI)

May 2016

New Series (2012=100)

For technical enquiries contact:

Ghana Statistical Service (GSS), Head Office Economic Statistics Directorate Tel No: +233-302-664382

Email: econsstats@statsghana.gov.gh

Date: June 15, 2016

Consumer Price Index (CPI) for MAY 2016

CONTENTS	2
Highlights for May 2016	3
Tables	5
Table 1: Consumer Price Index, May 2015 to May 2016	5
Table 2: Food and non-food inflation, May 2015 to May 2016	6
Table 3: Inflation by COICOP* major groups, May 2016	7
Table 4: Food* Inflation by subgroups, May 2016	8
Table 5: Regional CPI, May 2016	9
Table 6: Regional CPI and change rates, May 2016	10

Note:

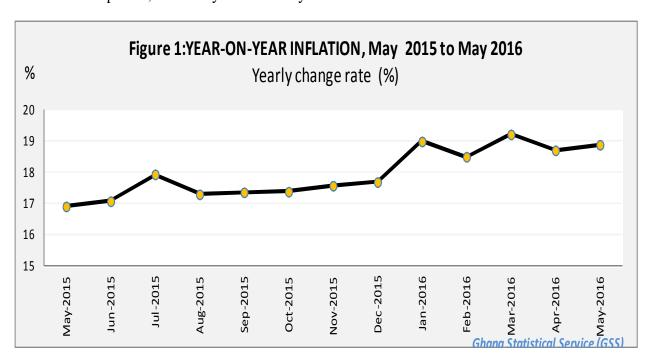
More detailed time series data are contained in the CPI User's guide on the GSS website (www.statsghana.gov.gh)

HIGHLIGHTS FOR MAY 2016

Inflation Rate for May 2016 is 18.9%

The Consumer Price Index (CPI) measures the change over time in the general price level of goods and services that households acquire for the purpose of consumption, with reference to the price level in 2012, the base year, which has an index of 100.

The year-on-year inflation rate as measured by the CPI stood at 18.9 percent in May 2016, up by 0.2 percentage point from the 18.7 percent recorded in April 2016, (Figure 1). This rate of inflation for May 2016 is the percentage change in the Consumer Price Index (CPI) over the twelve-month period, from May 2015 to May 2016.



The monthly change rate for May 2016 was 1.1 percent compared to the 1.4 percent recorded for April 2016.

Food and non-food inflation for May 2016

The Food and non-alcoholic beverages group recorded a year-on-year inflation rate of 8.5 percent. This is 0.1 percentage point higher than the 8.4 percent recorded in April 2016.

Six subgroups of the food and non-alcoholic beverages group recorded inflation rates higher than the group's average rate of 8.5 percent. These are Vegetables (11.6%), Oils and fats (11.2%), Fruits (10.3%), Mineral water, soft drinks, fruit and vegetable juices (9.9%), Coffee, tea and cocoa (8.9%) and Meat and meat products (8.8%).

The non-food group recorded a year-on-year inflation rate of 25.0 percent in May 2016, compared with the 24.8 percent recorded in April 2016.

Four subgroups of the non-food group recorded year-on-year inflation rates higher than the group's average of 25.0 percent. Transport recorded the highest inflation rate of 40.9 percent, followed by Housing, water, electricity, gas and other fuels with 35.7 percent, Education with 32.3% and Recreation and Culture (27.9%). Inflation was lowest in the Communication subgroup (13.3%).

Regional differentials

At the regional level, the year-on-year inflation rate ranged from 15.0 percent in the Upper East Region to 22.6 percent in the Greater Accra Region (Figure 2). Two regions (Greater Accra and Ashanti) recorded inflation rates above the national average of 18.9 percent.

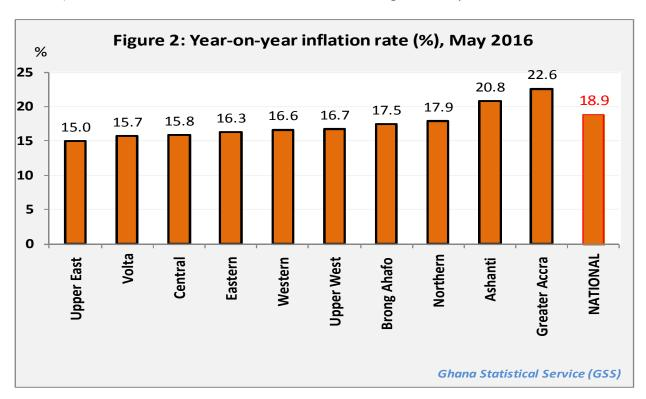


Table 1: Consumer Price Index, May 2015 to May 2016

Year / Month Index 2012 = 100		Change	rate (%)
			Yearly(y/y)
May-2015	148.4	1.0	16.9
Jun-2015	151.0	1.8	17.1
Jul-2015	154.5	2.3	17.9
Aug-2015	153.3	-0.7	17.3
Sep-2015	153.1	-0.1	17.4
Oct-2015	157.2	2.7	17.4
Nov-2015	158.9	1.0	17.6
Dec-2015	160.6	1.1	17.7
Jan-2016	168.0	4.6	19.0
Feb-2016	169.2	0.8	18.5
Mar-2016	172.0	1.7	19.2
Apr-2016	174.4	1.4	18.7
May-2016	176.4	1.1	18.9

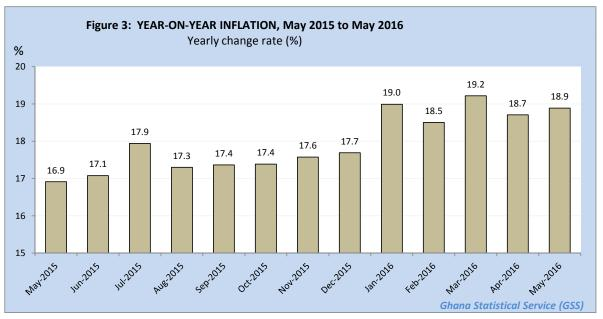


Table 2: Food and non-food inflation, May 2015 to May 2016

(Hew Selles)	Year-on-year inflation (%)			
Year / Month	Food and non- alcoholic beverages	Non-food	Combined Food and non- food	
May-15	7.3	23.4	16.9	
Jun-15	7.4	23.6	17.1	
Jul-15	7.6	24.6	17.9	
Aug-15	7.7	23.4	17.3	
Sep-15	7.8	23.2	17.4	
Oct-15	7.8	23.0	17.4	
Nov-15	7.9	23.2	17.6	
Dec-15	8.0	23.3	17.7	
Jan-16	8.2	25.5	19.0	
Feb-16	8.3	24.5	18.5	
Mar-16	8.3	25.7	19.2	
Apr-16	8.4	24.8	18.7	
May-16	8.5	25.0	18.9	

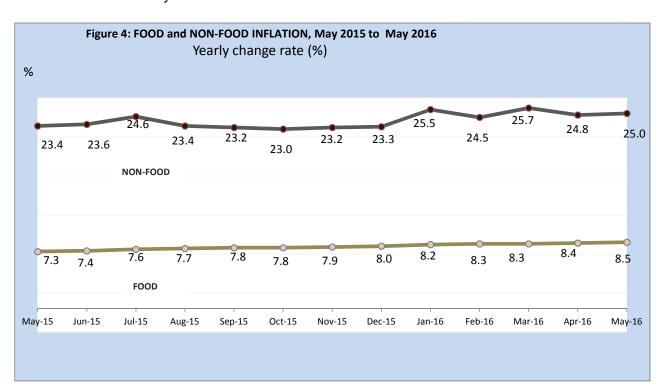


Table 3: Inflation by COICOP* major groups, May 2016

(new series)				
		Index 2012=100	Change ra	te (%)
item (COICOP classification)	Weight		Monthly	Yearly
Combined (Food and non-food)	100.0	176.4	1.1	18.9
FOOD AND NON-ALCOHOLIC BEVERAGES	43.9	135.9	1.2	8.5
COMMUNICATION	2.7	137.9	0.7	13.3
HEALTH	2.4	165.8	0.7	13.9
HOTELS, CAFES AND RESTAURANTS	6.1	165.4	1.4	14.4
MISCELLANEOUS GOODS AND SERVICES	7.1	181.9	0.9	15.4
ALCOHOLIC BEVERAGES, TOBACCO AND NARCOTICS	1.7	174.0	1.2	16.0
FURNISHINGS, HOUSEHOLD EQUIPMENT AND ROUTINE MAINTENANCE	4.7	190.4	1.4	21.8
CLOTHING AND FOOTWEAR	9.0	201.7	1.3	22.8
RECREATION AND CULTURE	2.6	196.7	1.1	27.9
EDUCATION	3.9	186.2	1.6	32.3
HOUSING, WATER, ELECTRICITY, GAS AND OTHER FUELS	8.6	285.8	0.6	35.7
TRANSPORT	7.3	249.5	1.1	40.9

^{*} Classification of Individual Consumption by Purpose

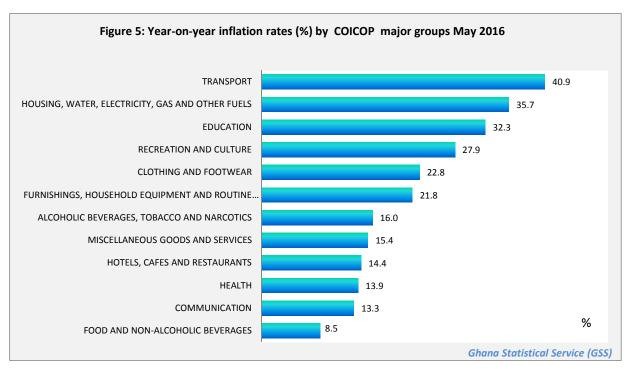


Table 4: Food* Inflation by subgroups, May 2016

(Hew Series)		Index 2012=100	Change	rate (%)
	Weight		Monthly	Yearly
Food and non-alcoholic beverages	43.9	135.9	1.2	8.5
Food products n.e.c.	0.8	141.1	0.3	5.6
Cereals and cereal products	10.7	135.3	0.5	5.7
Milk, cheese and eggs	1.8	140.0	0.9	6.8
Sugar, jam, honey, chocolate and confectionery	1.0	147.0	1.4	7.5
Fish and sea food	9.6	133.0	1.5	8.1
Meat and meat products	3.8	148.1	1.5	8.8
Coffee, tea and cocoa	0.8	151.9	1.9	8.9
Mineral water, soft drinks, fruit and vegetable juices	1.5	118.3	1.3	9.9
Fruits	1.8	128.3	1.4	10.3
Oils and fats	2.2	133.6	1.3	11.2
Vegetables	9.8	128.7	1.7	11.6

^{*} Food and non-alcoholic beverages

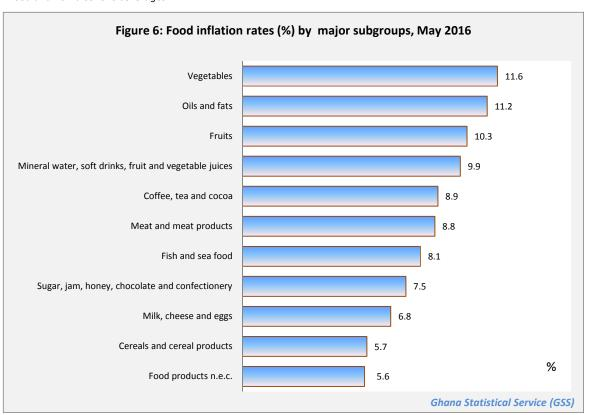


Table 5: Regional CPI, May 2016 (new series)

Region	Index (2012=100)	Month-on- month inflation rate (%)	Year-on-year inflation rate (%)
Upper East Region	162.6	3.2	15.0
Volta Region	167.6	1.0	15.7
Central Region	174.1	1.0	15.8
Eastern Region	174.0	1.1	16.3
Western Region	177.6	1.1	16.6
Upper West Region	158.5	1.0	16.7
Brong Ahafo Region	168.2	1.2	17.5
Northern Region	171.0	1.2	17.9
Ashanti Region	182.6	1.0	20.8
Greater Accra Region	182.2	1.2	22.6
NATIONAL	176.4	1.1	18.9

Figure 7: Regional inflation rates (Year-on-year) - May 2016

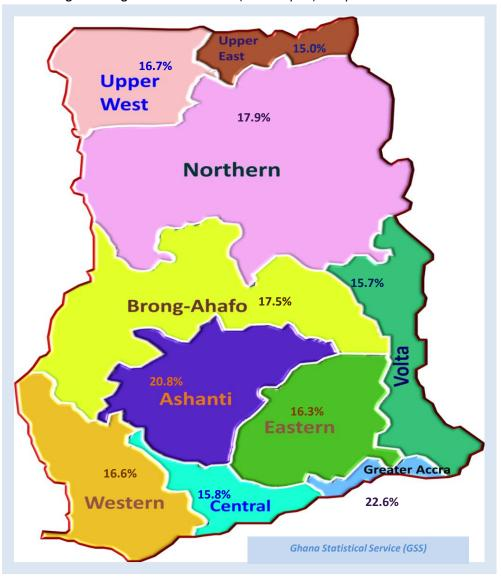


Table 6: Regional CPI and change rates, May 2016

Region Food and non-alcoholic Beverages Non-food and non-food non-food and non-food and non-food and non-food and non-food non-food and non-food n	(new series)				
Index (2012=100)				Combined Food	
Index (2012=100)	Region		Non-food		
Western Region 139.8 212.0 177.6 Central Region 132.5 211.2 174.1 Greater Accra Region 144.1 206.9 182.2 Eastern Region 133.4 217.3 174.0 Volta Region 135.9 199.7 167.6 Ashanti Region 129.3 215.6 182.6 Brong Ahafo Region 130.3 198.3 168.2 Northern Region 138.6 200.4 171.0 Upper East Region 122.9 200.2 162.6 Upper West Region 130.6 178.7 158.5 NATIONAL 135.9 208.1 176.4 Month-on-month inflation rate (%) Western Region 1.0 1.1 1.2 Central Region 1.0 1.1 1.2 Eastern Region 1.1 1.0 1.1 Volta Region 1.0 1.1 1.0 Ashanti Region 1.0 1.0 1.0 Brong Ahafo Region		Beverages			
Central Region 132.5 211.2 174.1 Greater Accra Region 144.1 206.9 182.2 Eastern Region 133.4 217.3 174.0 Volta Region 135.9 199.7 167.6 Ashanti Region 129.3 215.6 182.6 Brong Ahafo Region 130.3 198.3 168.2 Northern Region 138.6 200.4 171.0 Upper East Region 122.9 200.2 162.6 Upper West Region 130.6 178.7 158.5 NATIONAL 135.9 208.1 176.4 Month-on-month inflation rate (%) Western Region 1.0 1.1 1.1 Central Region 1.0 0.9 1.0 Greater Accra Region 1.0 1.1 1.0 Ashanti Region 1.0 1.1 1.0 Ashanti Region 1.0 1.1 1.0 Septem West Region 0.8 1.4 1.2 <th></th> <th>Index (2012=100)</th> <th></th> <th></th>		Index (2012=100)			
Greater Accra Region 144.1 206.9 182.2 Eastern Region 133.4 217.3 174.0 Volta Region 135.9 199.7 167.6 Ashanti Region 129.3 215.6 182.6 Brong Ahafo Region 138.6 200.4 171.0 Upper East Region 122.9 200.2 162.6 Upper West Region 130.6 178.7 158.5 NATIONAL 135.9 208.1 176.4 Month-on-month inflation rate (%) Western Region 1.0 1.1 1.1 Cerater Accra Region 1.0 1.1 1.2 Eastern Region 1.0 1.1 1.2 Cesater Accra Region 1.0 1.1 1.0 Ashanti Region 1.0 1.1 1.0 Ashanti Region 1.0 1.1 1.0 Brong Ahafo Region 1.4 1.2 1.2 Northern Region 0.8 1.4	Western Region	139.8	212.0	177.6	
Eastern Region	Central Region	132.5	211.2	174.1	
Volta Region 135.9 199.7 167.6 Ashanti Region 129.3 215.6 182.6 Brong Ahafo Region 130.3 198.3 168.2 Northern Region 138.6 200.4 171.0 Upper East Region 122.9 200.2 162.6 Upper West Region 130.6 178.7 158.5 NATIONAL 135.9 208.1 176.4 Month-on-month inflation rate (%) Western Region 1.0 1.1 1.1 Central Region 1.0 1.1 1.2 Eastern Region 1.3 1.0 1.1 Volta Region 1.0 1.1 1.0 Ashanti Region 1.0 1.1 1.0 Ashanti Region 1.4 1.2 1.2 Upper Bast Region 0.8 1.4 1.2 Upper West Region 8.3 2.2.2 16.6 Central Region 8.3 2.2.2	Greater Accra Region	144.1	206.9	182.2	
Ashanti Region 129.3 215.6 182.6 Brong Ahafo Region 130.3 198.3 168.2 Northern Region 138.6 200.4 171.0 Upper East Region 122.9 200.2 162.6 Upper West Region 130.6 178.7 158.5 MATIONAL 135.9 208.1 176.4 Western Region 1.0 1.1 1.1 Central Region 1.0 0.9 1.0 Greater Accra Region 1.5 1.1 1.2 Eastern Region 1.3 1.0 1.1 Volta Region 1.0 1.0 1.0 Brong Ahafo Region 1.4 1.2 1.2 Northern Region 0.8 1.4 1.2 Upper West Region 0.8 1.4 1.2 Upper West Region 0.8 1.1 1.0 NATIONAL 1.2 1.1 1.1 Vestern Region 8.3 2.2.2 16.6 Cent	Eastern Region	133.4	217.3	174.0	
Brong Ahafo Region 130.3 198.3 168.2 Northern Region 138.6 200.4 171.0 Upper East Region 122.9 200.2 162.6 Upper West Region 130.6 178.7 158.5 NATIONAL 135.9 208.1 176.4 Month-on-month inflation rate (%) Western Region 1.0 1.1 1.1 Central Region 1.0 0.9 1.0 Greater Accra Region 1.5 1.1 1.2 Eastern Region 1.0 1.1 1.0 Ashanti Region 1.0 1.1 1.0 Brong Ahafo Region 1.4 1.2 1.2 Northern Region 0.8 1.4 1.2 Upper East Region 0.8 1.1 1.0 NATIONAL 1.2 1.1 1.1 Year-on-year inflation rate (%) Western Region 8.3 2.2.2 16.6 Central Region 8.3 20.4 15.8 <td>Volta Region</td> <td>135.9</td> <td>199.7</td> <td>167.6</td>	Volta Region	135.9	199.7	167.6	
Northern Region 138.6 200.4 171.0 Upper East Region 122.9 200.2 162.6 Upper West Region 130.6 178.7 158.5 NATIONAL 135.9 208.1 176.4 Month-on-month inflation rate (%) Western Region 1.0 1.1 1.1 Central Region 1.0 0.9 1.0 Greater Accra Region 1.5 1.1 1.2 Eastern Region 1.3 1.0 1.1 Volta Region 1.0 1.1 1.0 Ashanti Region 1.0 1.1 1.0 Brong Ahafo Region 1.4 1.2 1.2 Northern Region 0.8 1.4 1.2 Upper East Region 0.8 1.1 1.0 NATIONAL 1.2 1.1 1.1 Year-on-year inflation rate (%) Western Region 8.3 22.2 16.6 Central Region 8.3 20.4 15.8	Ashanti Region	129.3	215.6	182.6	
Upper East Region 122.9 200.2 162.6 Upper West Region 130.6 178.7 158.5 NATIONAL 135.9 208.1 176.4 Month-on-month inflation rate (%) Western Region 1.0 1.1 1.1 Central Region 1.0 0.9 1.0 Greater Accra Region 1.5 1.1 1.2 Eastern Region 1.3 1.0 1.1 Volta Region 1.0 1.1 1.0 Ashanti Region 1.0 1.0 1.0 Brong Ahafo Region 1.4 1.2 1.2 Northern Region 0.8 1.4 1.2 1.2 Upper West Region 0.8 1.1 1.0 1.0 1.1 1.1 Vear-on-year inflation rate (%) Western Region 8.3 22.2 16.6 16.6 16.8 16.8 16.6 16.8 16.6 16.8 16.8 16.8 16.8 16.3 16.3 16.3 </td <td>Brong Ahafo Region</td> <td>130.3</td> <td>198.3</td> <td>168.2</td>	Brong Ahafo Region	130.3	198.3	168.2	
Upper West Region 130.6 178.7 158.5 NATIONAL 135.9 208.1 176.4 Month-on-month inflation rate (%) Western Region 1.0 1.1 1.1 Central Region 1.0 0.9 1.0 Greater Accra Region 1.5 1.1 1.2 Eastern Region 1.3 1.0 1.1 Volta Region 1.0 1.0 1.0 Ashanti Region 1.0 1.0 1.0 Brong Ahafo Region 1.4 1.2 1.2 Northern Region 0.8 1.4 1.2 Upper West Region 0.8 1.1 1.0 NATIONAL 1.2 1.1 1.1 Year-on-year inflation rate (%) Western Region 8.3 22.2 16.6 Central Region 8.3 20.4 15.8 Greater Accra Region 9.4 29.7 22.6 Eastern Region 7.4 22.9	Northern Region	138.6	200.4	171.0	
NATIONAL 135.9 208.1 176.4 Western Region 1.0 1.1 1.1 Central Region 1.0 0.9 1.0 Greater Accra Region 1.5 1.1 1.2 Eastern Region 1.3 1.0 1.1 Volta Region 1.0 1.0 1.0 Ashanti Region 1.0 1.0 1.0 Brong Ahafo Region 1.4 1.2 1.2 Northern Region 0.8 1.4 1.2 Upper West Region 0.8 1.1 1.0 NATIONAL 1.2 1.1 1.1 Year-on-year inflation rate (%) Western Region 8.3 22.2 16.6 Central Region 8.3 20.4 15.8 Greater Accra Region 9.4 22.9 16.3 Volta Region 7.7 21.9 15.7 Ashanti Region 9.8 25.5 20.8 Brong Ahafo Region 7.4 25.7	Upper East Region	122.9	200.2	162.6	
Month-on-month inflation rate (%) Western Region 1.0 1.1 1.1 Central Region 1.0 0.9 1.0 Greater Accra Region 1.5 1.1 1.2 Eastern Region 1.3 1.0 1.1 Volta Region 1.0 1.1 1.0 Ashanti Region 1.0 1.0 1.0 Brong Ahafo Region 1.4 1.2 1.2 Northern Region 0.8 1.4 1.2 Upper East Region 0.8 1.1 1.0 NATIONAL 1.2 1.1 1.1 Year-on-year inflation rate (%) Western Region 8.3 22.2 16.6 Central Region 8.3 20.4 15.8 Greater Accra Region 8.3 20.4 15.8 Greater Accra Region 9.4 29.7 22.6 Eastern Region 7.4 22.9 16.3 Volta Region 7.7 21.9 15.7 <	Upper West Region	130.6	178.7	158.5	
Western Region 1.0 1.1 1.1 Central Region 1.0 0.9 1.0 Greater Accra Region 1.5 1.1 1.2 Eastern Region 1.3 1.0 1.1 Volta Region 1.0 1.1 1.0 Ashanti Region 1.0 1.0 1.0 Brong Ahafo Region 1.4 1.2 1.2 Northern Region 0.8 1.4 1.2 Upper East Region 6.4 1.4 3.2 Upper West Region 0.8 1.1 1.0 NATIONAL 1.2 1.1 1.1 Year-on-year inflation rate (%) Western Region 8.3 20.2 16.6 Central Region 8.3 20.4 15.8 Greater Accra Region 9.4 29.7 22.6 Eastern Region 7.4 22.9 16.3 Volta Region 7.7 21.9 15.7 Ashanti Region 9.8 25.5 20.8 Brong Ahafo Region 7.0 23.7	NATIONAL	135.9	208.1	176.4	
Central Region 1.0 0.9 1.0 Greater Accra Region 1.5 1.1 1.2 Eastern Region 1.3 1.0 1.1 Volta Region 1.0 1.1 1.0 Ashanti Region 1.0 1.0 1.0 Brong Ahafo Region 1.4 1.2 1.2 Northern Region 0.8 1.4 1.2 Upper East Region 0.8 1.1 1.0 NATIONAL 1.2 1.1 1.1 Year-on-year inflation rate (%) Western Region Western Region 8.3 22.2 16.6 Central Region 8.3 20.4 15.8 Greater Accra Region 9.4 29.7 22.6 Eastern Region 7.4 22.9 16.3 Volta Region 7.7 21.9 15.7 Ashanti Region 9.8 25.5 20.8 Brong Ahafo Region 7.4 25.7 17.9 Upper East Region 6.1 20.8 15.0 <td>Month-</td> <td>on-month inflation rate</td> <td>(%)</td> <td></td>	Month-	on-month inflation rate	(%)		
Greater Accra Region 1.5 1.1 1.2 Eastern Region 1.3 1.0 1.1 Volta Region 1.0 1.1 1.0 Ashanti Region 1.0 1.0 1.0 Brong Ahafo Region 1.4 1.2 1.2 Northern Region 0.8 1.4 1.2 Upper West Region 0.8 1.1 1.0 NATIONAL 1.2 1.1 1.1 Year-on-year inflation rate (%) Western Region Central Region 8.3 22.2 16.6 Central Region 8.3 20.4 15.8 Greater Accra Region 9.4 29.7 22.6 Eastern Region 7.4 22.9 16.3 Volta Region 7.7 21.9 15.7 Ashanti Region 9.8 25.5 20.8 Brong Ahafo Region 7.0 23.7 17.5 Northern Region 7.4 25.7 17.9 Upper East Region 6.1 20.8 15.0 Upper West Region	Western Region	1.0	1.1	1.1	
Eastern Region 1.3 1.0 1.1 Volta Region 1.0 1.1 1.0 Ashanti Region 1.0 1.0 1.0 Brong Ahafo Region 1.4 1.2 1.2 Northern Region 0.8 1.4 1.2 Upper East Region 0.8 1.1 1.0 NATIONAL 1.2 1.1 1.0 Year-on-year inflation rate (%) Western Region 8.3 22.2 16.6 Central Region 8.3 20.4 15.8 Greater Accra Region 9.4 29.7 22.6 Eastern Region 7.4 22.9 16.3 Volta Region 7.7 21.9 15.7 Ashanti Region 9.8 25.5 20.8 Brong Ahafo Region 7.0 23.7 17.5 Northern Region 7.4 25.7 17.9 Upper East Region 7.3 22.3 16.7	Central Region	1.0	0.9	1.0	
Volta Region 1.0 1.1 1.0 Ashanti Region 1.0 1.0 1.0 Brong Ahafo Region 1.4 1.2 1.2 Northern Region 0.8 1.4 1.2 Upper East Region 6.4 1.4 3.2 Upper West Region 0.8 1.1 1.0 NATIONAL 1.2 1.1 1.1 Year-on-year inflation rate (%) Western Region Western Region 8.3 22.2 16.6 Central Region 8.3 20.4 15.8 Greater Accra Region 9.4 29.7 22.6 Eastern Region 7.4 22.9 16.3 Volta Region 7.7 21.9 15.7 Ashanti Region 9.8 25.5 20.8 Brong Ahafo Region 7.0 23.7 17.5 Northern Region 7.4 25.7 17.9 Upper East Region 6.1 20.8 15.0 Upper West Region 7.3 22.3 16.7	Greater Accra Region	1.5	1.1	1.2	
Ashanti Region 1.0 1.0 1.0 Brong Ahafo Region 1.4 1.2 1.2 Northern Region 0.8 1.4 1.2 Upper East Region 6.4 1.4 3.2 Upper West Region 0.8 1.1 1.0 NATIONAL 1.2 1.1 1.1 Year-on-year inflation rate (%) Western Region 8.3 22.2 16.6 Central Region 8.3 20.4 15.8 Greater Accra Region 9.4 29.7 22.6 Eastern Region 7.4 22.9 16.3 Volta Region 7.7 21.9 15.7 Ashanti Region 9.8 25.5 20.8 Brong Ahafo Region 7.0 23.7 17.5 Northern Region 7.4 25.7 17.9 Upper East Region 6.1 20.8 15.0 Upper West Region 7.3 22.3 16.7	Eastern Region	1.3	1.0	1.1	
Brong Ahafo Region 1.4 1.2 1.2 Northern Region 0.8 1.4 1.2 Upper East Region 6.4 1.4 3.2 Upper West Region 0.8 1.1 1.0 NATIONAL 1.2 1.1 1.1 Year-on-year inflation rate (%) Western Region 8.3 22.2 16.6 Central Region 8.3 20.4 15.8 Greater Accra Region 9.4 29.7 22.6 Eastern Region 7.4 22.9 16.3 Volta Region 7.7 21.9 15.7 Ashanti Region 9.8 25.5 20.8 Brong Ahafo Region 7.0 23.7 17.5 Northern Region 7.4 25.7 17.9 Upper East Region 6.1 20.8 15.0 Upper West Region 7.3 22.3 16.7	Volta Region	1.0	1.1	1.0	
Northern Region 0.8 1.4 1.2 Upper East Region 6.4 1.4 3.2 Upper West Region 0.8 1.1 1.0 NATIONAL 1.2 1.1 1.1 Year-on-year inflation rate (%) Western Region 8.3 22.2 16.6 Central Region 8.3 20.4 15.8 Greater Accra Region 9.4 29.7 22.6 Eastern Region 7.4 22.9 16.3 Volta Region 7.7 21.9 15.7 Ashanti Region 9.8 25.5 20.8 Brong Ahafo Region 7.0 23.7 17.5 Northern Region 7.4 25.7 17.9 Upper East Region 6.1 20.8 15.0 Upper West Region 7.3 22.3 16.7	Ashanti Region	1.0	1.0	1.0	
Upper East Region 6.4 1.4 3.2 Upper West Region 0.8 1.1 1.0 NATIONAL Year-on-year inflation rate (%) Western Region 8.3 22.2 16.6 Central Region 8.3 20.4 15.8 Greater Accra Region 9.4 29.7 22.6 Eastern Region 7.4 22.9 16.3 Volta Region 7.7 21.9 15.7 Ashanti Region 9.8 25.5 20.8 Brong Ahafo Region 7.0 23.7 17.5 Northern Region 7.4 25.7 17.9 Upper East Region 6.1 20.8 15.0 Upper West Region 7.3 22.3 16.7	Brong Ahafo Region	1.4	1.2	1.2	
Upper West Region 0.8 1.1 1.0 Year-on-year inflation rate (%) Western Region 8.3 22.2 16.6 Central Region 8.3 20.4 15.8 Greater Accra Region 9.4 29.7 22.6 Eastern Region 7.4 22.9 16.3 Volta Region 7.7 21.9 15.7 Ashanti Region 9.8 25.5 20.8 Brong Ahafo Region 7.0 23.7 17.5 Northern Region 7.4 25.7 17.9 Upper East Region 6.1 20.8 15.0 Upper West Region 7.3 22.3 16.7	Northern Region	0.8	1.4	1.2	
NATIONAL 1.2 1.1 1.1 Year-on-year inflation rate (%) Western Region 8.3 22.2 16.6 Central Region 8.3 20.4 15.8 Greater Accra Region 9.4 29.7 22.6 Eastern Region 7.4 22.9 16.3 Volta Region 7.7 21.9 15.7 Ashanti Region 9.8 25.5 20.8 Brong Ahafo Region 7.0 23.7 17.5 Northern Region 7.4 25.7 17.9 Upper East Region 6.1 20.8 15.0 Upper West Region 7.3 22.3 16.7	Upper East Region	6.4	1.4	3.2	
Year-on-year inflation rate (%) Western Region 8.3 22.2 16.6 Central Region 8.3 20.4 15.8 Greater Accra Region 9.4 29.7 22.6 Eastern Region 7.4 22.9 16.3 Volta Region 7.7 21.9 15.7 Ashanti Region 9.8 25.5 20.8 Brong Ahafo Region 7.0 23.7 17.5 Northern Region 7.4 25.7 17.9 Upper East Region 6.1 20.8 15.0 Upper West Region 7.3 22.3 16.7	Upper West Region	0.8	1.1	1.0	
Western Region 8.3 22.2 16.6 Central Region 8.3 20.4 15.8 Greater Accra Region 9.4 29.7 22.6 Eastern Region 7.4 22.9 16.3 Volta Region 7.7 21.9 15.7 Ashanti Region 9.8 25.5 20.8 Brong Ahafo Region 7.0 23.7 17.5 Northern Region 7.4 25.7 17.9 Upper East Region 6.1 20.8 15.0 Upper West Region 7.3 22.3 16.7	NATIONAL	1.2	1.1	1.1	
Central Region 8.3 20.4 15.8 Greater Accra Region 9.4 29.7 22.6 Eastern Region 7.4 22.9 16.3 Volta Region 7.7 21.9 15.7 Ashanti Region 9.8 25.5 20.8 Brong Ahafo Region 7.0 23.7 17.5 Northern Region 7.4 25.7 17.9 Upper East Region 6.1 20.8 15.0 Upper West Region 7.3 22.3 16.7	Year-on-year inflation rate (%)				
Greater Accra Region 9.4 29.7 22.6 Eastern Region 7.4 22.9 16.3 Volta Region 7.7 21.9 15.7 Ashanti Region 9.8 25.5 20.8 Brong Ahafo Region 7.0 23.7 17.5 Northern Region 7.4 25.7 17.9 Upper East Region 6.1 20.8 15.0 Upper West Region 7.3 22.3 16.7	Western Region	8.3	22.2	16.6	
Eastern Region 7.4 22.9 16.3 Volta Region 7.7 21.9 15.7 Ashanti Region 9.8 25.5 20.8 Brong Ahafo Region 7.0 23.7 17.5 Northern Region 7.4 25.7 17.9 Upper East Region 6.1 20.8 15.0 Upper West Region 7.3 22.3 16.7	Central Region	8.3	20.4	15.8	
Volta Region 7.7 21.9 15.7 Ashanti Region 9.8 25.5 20.8 Brong Ahafo Region 7.0 23.7 17.5 Northern Region 7.4 25.7 17.9 Upper East Region 6.1 20.8 15.0 Upper West Region 7.3 22.3 16.7	Greater Accra Region	9.4	29.7	22.6	
Ashanti Region 9.8 25.5 20.8 Brong Ahafo Region 7.0 23.7 17.5 Northern Region 7.4 25.7 17.9 Upper East Region 6.1 20.8 15.0 Upper West Region 7.3 22.3 16.7	Eastern Region	7.4	22.9	16.3	
Brong Ahafo Region 7.0 23.7 17.5 Northern Region 7.4 25.7 17.9 Upper East Region 6.1 20.8 15.0 Upper West Region 7.3 22.3 16.7	Volta Region	7.7	21.9	15.7	
Northern Region 7.4 25.7 17.9 Upper East Region 6.1 20.8 15.0 Upper West Region 7.3 22.3 16.7	Ashanti Region	9.8	25.5	20.8	
Upper East Region 6.1 20.8 15.0 Upper West Region 7.3 22.3 16.7	Brong Ahafo Region	7.0	23.7	17.5	
Upper West Region 7.3 22.3 16.7	Northern Region	7.4	25.7	17.9	
	Upper East Region	6.1	20.8	15.0	
NATIONAL 8.5 25.0 18.9	Upper West Region	7.3	22.3	16.7	
	NATIONAL	8.5	25.0	18.9	